What do we like about school?







Classroom Land

3)14

Lesson 1

THE BIG QUESTION

- 1 Look at the pictures with your teacher.

 Answer. What can you see?
- Watch the Big Question video. Do you like Ruby's playground?
- Watch the Big Question video again. > What's pink and purple?





Ted's idea





Which picture is your favourite?





- Listen and point. Then listen and repeat.
- Listen and point. Then listen and sing. One
- 3 Think Say what's in your classroom.



I like my classroom!



4 Put on the stickers. AB Page 7

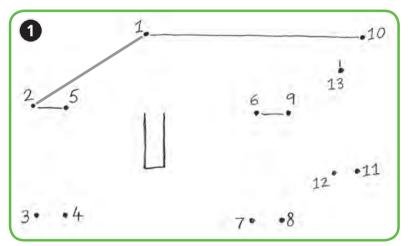


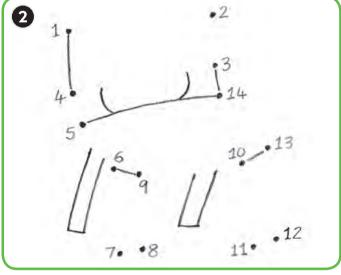


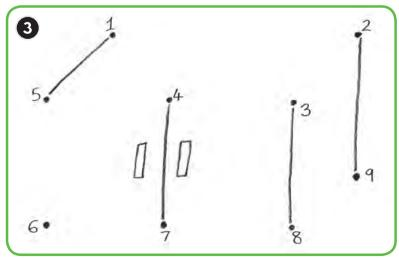
- 1 Listen. Then repeat. 🕬 😘
- Collaborate Act out.

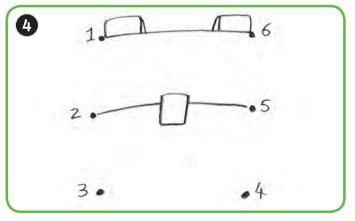


Think 🚨 Look and guess. Then join the dots.









- Think Listen and point.
- **Sommunicate** Ask and answer.



Listen and point. Then listen and repeat.

Listen and say. Om



- 3 **BEFORE YOU READ** Look and answer. Where are the avatars?
- Listen and read. 1008
- 5 AFTER YOU READ Watch the story video. Complete the activities. AB Page 9



Ted







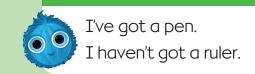












Listen and say the chant.



I've got a pencil sharpener.


I've got a pen.

I've got a pencil case too.

I haven't got a ruler.

I haven't got a rubber.

I've got a pencil. It's blue.



Listen, find and tick **✓** or cross **★**. ① □ □



Listen and repeat. Play the guessing game. Communicate (



Lesson 6 Cross-curricular

I like my arts and crafts lessons.

1 Listen and point. Then listen and repeat.

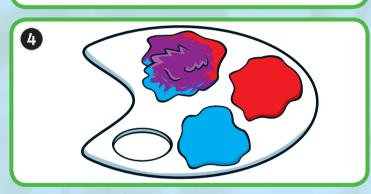
A colour wheel








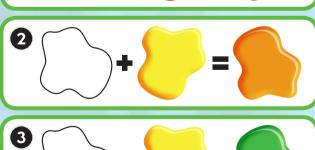





2 Look and colour.









Think What's your favourite colour in the wheel?

Lesson 7 Literacy and culture

1 BEFORE YOU READ Look at the photos.

1 Where are the people? 2 Who are the people?


2 Listen and read the poster. Then answer your teacher's questions.

Zara

What do we like about school?

I like my teachers!

Welcome to Sunny Lane Primary School!



Mr Smith is the head teacher.



Mrs Hill is the arts and crafts teacher.



Mr Taylor is the music teacher.



Mrs Brown is the PE teacher.

3 AFTER YOU READ

Complete the activities. AB Page 12


Our Values (Hello Mr Gree

Be polite at school!

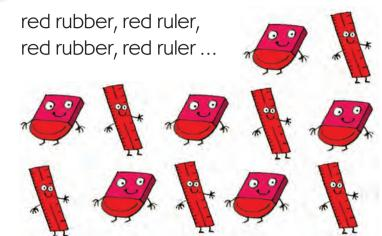




Listen and repeat. 1023



Listen. Say the tongue twister.

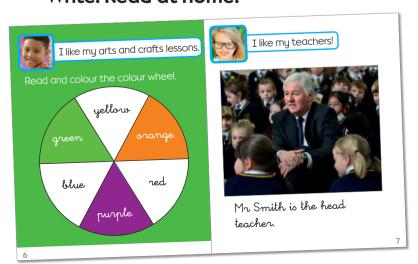


Communicate Play the game. (AB Page 13)

Lessons 9 and 10

THE BIG QUESTION REVIEW

- Watch and answer the questions on the review video.
- Find and write. CB Pages 94-95
- Think, pair, share! ANSWEY.
 - 1 Which is your favourite answer to the Big Question?
 - 2 What do you like about school?
- Create 🏠 Make a mini book. 🗚 Pages 119-120 Write. Read at home.



Self-evaluation Colour.


My work in unit 1 is



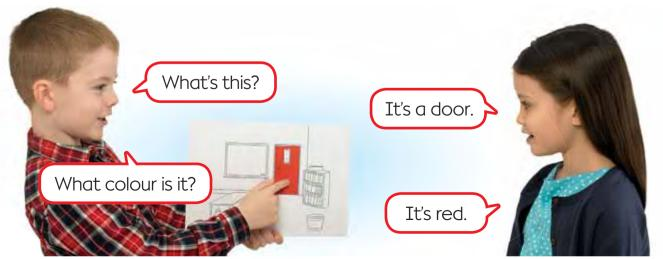




Listen and colour. There is one example. 1000



Look at the picture. Point, ask and answer.



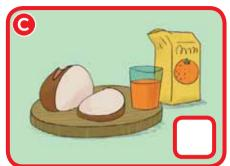


Listen and tick . .

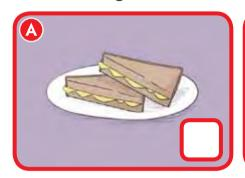
1 What do you have for breakfast?



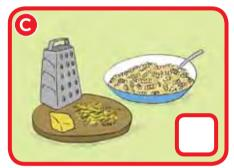




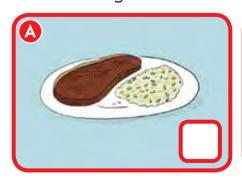
2 What do you have for lunch?




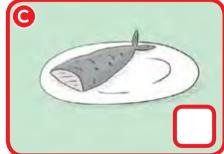




3 What do you have for dinner?







Ask and answer about yourself.



What do you have for breakfast?

Do you like cheese?

I have juice and eggs for breakfast.

Yes, I do.





Listen and draw lines. There is one example. 1970

Grace Alex Kim Sam



Tom Dan Lucy

Look at the picture. Point, ask and answer.





