A cappuccino, please

Hello, I'm Tom. Nice to Hi, l'm meet you. Helen.

G verb be (singular): I and you V numbers 0–10, days of the week, saying goodbye P /h/, /aɪ/, and /iː/

LISTENING & SPEAKING 1

1.2 Read and listen. а



A cappuccino, please. Barista 1 What's your name? Helen Helen. Barista 1 Ellen? No, Helen. Helen Barista 1 Helen. OK.



No, I'm not. I'm Helen. Helen Barista 2 Sorry. Helen? Your cappuccino. Helen Thanks.







- Barista 1 Dom. A tea. Tom No, I'm Tom, not Dom.



- **1.3** Listen and repeat the conversations. b
- In pairs, practise the conversations. С
- **GRAMMAR** verb be (singular): I and you 2
- Write I or You in photos 1 and 2. а
- **G** p.92 Grammar Bank 1A b
- \bigcirc 1.6 Listen and say the contractions. С

1 **))** I am (I'm

3 VOCABULARY numbers 0–10

a **1.7** Listen and tick (✓) the correct photo.





- p.116 Vocabulary Bank Numbers Do Part 1.
- c ①1.9 Listen and write the numbers.
- d **1.10** Listen and say the next number.

)) one, two (three

4 PRONUNCIATION

/h/, /aɪ/, and /iɪ/

a **1.11** Listen and repeat the words and sounds.

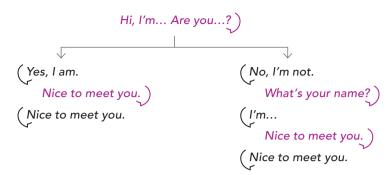
	house	hi hello Helen
đ	bike	l'm nice five nine
	tree	meet three tea please

b 1.12 Listen and repeat the sentences.
Hello, Helen!
Hi, I'm Mike.

Three teas, please.

5 SPEAKING

Practise with other students.



6 VOCABULARY

days of the week, saying goodbye

a **1.13** Listen and repeat the days of the week.

<u>Mon</u> day /ˈmʌndeɪ/ <u>Tues</u> day /ˈtjuɪzdeɪ/ <u>Wednes</u> day /ˈwenzdeɪ/	Capital letters Monday NOT mondar Friday NOT friday
<u>Thurs</u> day /'θ3:zdeɪ/	
<u>Fri</u> day /'fraidei/	
<u>Sa</u> turday /ˈsætədeɪ/	
Sunday /'sʌndeɪ/	

b Write the days of the week.

to<u>day</u> = _____ to<u>mo</u>rrow = _____ the week<u>end</u> = _____ and _____

- c Cover **a** and say the days from Monday to Sunday. What days are <u>your</u> English classes?
- d 1.14 Listen and repeat.



e Say goodbye.

(Bye. See you tomorrow.

WORDS AND PHRASES TO LEARN 1A

p.131 Listen and repeat the words and phrases.

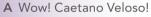




G verb be (singular): he, she, it V countries P /1/, /əu/, /s/, and /ʃ/

1 VOCABULARY countries

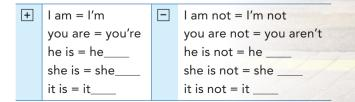
- a \bigcirc 1.16 Listen to the music. Where's it from? Write 1–5.
 - China England 1 Spain the United States Turkey
- **b 1.17** Listen and check.
- c **Op.117 Vocabulary Bank** Countries and nationalities Do Part 1.
- d **1.19** Listen and repeat the conversation. <u>Copy</u> the <u>rhy</u>thm.
 - A Where are you from?
 - B I'm from Toledo.
 - A Where's To<u>le</u>do?
 - B It's in Spain.
- e Practise the conversation with <u>your</u> city and country.
- f **Communication** Where is it? **A p.78 B p.82** Ask and answer questions about cities and countries.
- 2 GRAMMAR verb be (singular): he, she, it
- a **1.20** Listen to the conversation. Write the countries.



- **B** Where's he from?
- A He's from ____
- B Is Lila Downs from _____, too?
- A No, she isn't. She's from _____
- **B** Is she good?
- A Yes, she is. Very good.
- **b 1.21** Listen again and repeat.
- c In pairs, practise the conversation.
- d Match the words with the photos.
 - she it he



e Complete the chart for be (singular).







Mercedes Peón Gaye Su Akyol Sergio Mendoza Warsaw Village Band Martynas Levickis



3 PRONUNCIATION /I/, /əʊ/, /s/, and /ʃ/

1.25 Listen and repeat the words and sounds. а

	fish	it Italy six England
	phone	no don't Poland Mexico know
S.	<mark>s</mark> nake	say seven city nice
J	<mark>sh</mark> ower	she Russia

b 1.26 Listen and repeat the sentences.

Is he from Italy? lt's a nice city. I don't know. She's from Russia.

LISTENING & SPEAKING 4

- **1.27** Listen to the difference between *he* and *she*. а
 - 1 a ls he from Egypt?
- **b** Is she from Egypt?
- 2 a He's from Turkey. 3 a Where's he from?
- **b** She's from Turkey. **b** Where's she from?
- 4 a He's nice.

b

- b She's nice.
- 5 a Where is he? **b** Where is she?
- Practise saying sentences a and b.
- (1.28 Listen and tick (\checkmark) the sentence you hear in **a**. С
- d **(1.29** Listen and write six sentences or questions. 1 He's from Egypt.
- Look at the photos. Ask and answer questions with a е partner about the artists or instruments.

Where's he from?) (He's from the USA.

Where's she from?) (She's from Spain.

Where's it from?) (It's from Russia.

- 1.30 Listen and check. f
- Test your partner. Point to a photo and ask a question g with Is he / she / it from ...?

Number two. Is she from Japan?) (No, she isn't. She's from China.

WORDS AND PHRASES TO LEARN 1B

p.131 Listen and repeat the words and phrases.





Practical English How do you spell it?

checking into a hotel, booking a table **V** the classroom **P** the alphabet

THE ALPHABET 1

EPISODE

1.32 Listen to the alphabet. Repeat а the letters.



b \bigcirc 1.33 Listen and repeat the words, sounds, and letters.

	tree	ВСДЕСРТУ
e	egg	FLMNSX
	train	АНЈК

- 1.34 Listen to the difference between C the letters.
 - 1 E A 7 **G** J 2 E I 8 K Q 3 U W 9 M N 10 S C 4 Y I 5 **B P** 11 **D T** 12 W V 6 **B** V
- d 1.35 Listen. Circle the letter you hear in **c**.

(1.36 Look at the photos. How do you say the letters? е Listen and check.



f **Communication** Hit the ships **A p.78 B p.82** Play a game with numbers and letters.

2 VOCABULARY the classroom

a (1.37 Listen and complete the conversation with the words from the list.

Book En	glish spell What
Teacher Student	1's libro in ² ? 3 How do you ⁴ it? B-O-O-K.

b Vp.118 Vocabulary Bank The classroom

- c Complete the conversations.
 - 1 Teacher ______ your books, please. _____ to page 7. Student _____, can you _____ that, please? Teacher Go to page 7.
 - 2 Student _____ me. ____ do you spell 'birthday'? **Teacher** B-I-R-T-H-D-A-Y.
 - l'm late. 3 Student Teacher That's OK. Sit _____, please.
- d 1.40 Listen and check.
- In pairs, practise the conversations in **c**. е
 - 1.41 Listen and do the actions.
 - 1)) Stand up.

f

CHECKING INTO A HOTEL 3

- 1.42 Watch or listen to Rob. Circle a or b. а
 - 1 Rob is from
 - a the UK **b** the USA
 - 2 He's
 - a an artist
 - **b** a journalist
 - 3 He's in Poland ____
 - a on holiday
 - **b** for work
- **b 1.43** Watch or listen and order the sentences.



- 7 W-A-L-K-E-R.
- My name's Rob Walker. I have a reservation.
- Sorry?
- 1 Hello.
- How do you spell it?
- Walker.
- Sorry, what's your surname?
- Thank you. OK, Mr Walker. You're in room 321.
- Good afternoon.
- W-A-L-K-E-R.
- Thanks.

\mathcal{O}	Names	
	name	Rob Walker
	first name	Rob
	surname (or last name)	Walker

- c 1.44 Watch or listen and repeat the conversation.
- d In pairs, role-play the conversation. Use your name and surname.

Greetings Good morning Good evening

» 12.00 Good afternoon 12.00 » 6.00 p.m. 6.00 p.m. »

BOOKING A TABLE 4



- **1.45** Watch or listen to Jenny. Circle a or b. а 1 Jenny's from _____.
 - a the USA **b** the UK
 - 2 _____ is her birthday.
 - a Today
 - **b** Tomorrow
 - 3 Locanda Verde is a _____.
 - a restaurant
 - **b** club
- b **1.46** Watch or listen and complete the information.



\mathcal{Q} z

In the USA, Z = zee /zii/In the UK, Z = zed / zed /

USEFUL PHRASES 5

1.47 Watch or listen and repeat the useful phrases.

I have a reservation.	Good morning.
How do you spell it?	How can I help you?
Sorry?	A table for tomorrow, please.
Thank you.	That's right.