## 2 Art Class

#### Lesson I Art Supplies

A Listen, point, and say. (1) (1)











This is paint.









5.



6.



Listen, ask, and answer. Then practice. (24) (25)







What's this? This is paint.

What's = What is



🔳 Look at 📵. Point, ask, and answer. 🥗





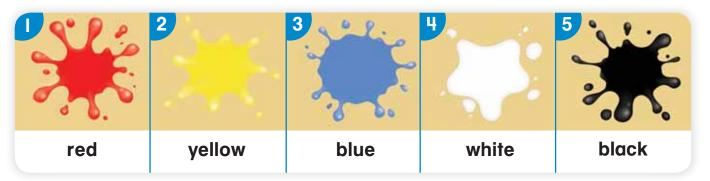
What's this?

This is yarn.



### Lesson 2 Colors

A Listen, point, and say. 😘 📸



B Listen, ask, and answer. Then practice. 🔁 🥶 🐿













D Listen and circle.



📘 Look around your classroom. 🧐 Point, ask, and answer.



What's this?

It's a backpack. It's blue.




#### Lesson 3 Story

🔼 Talk about the pictures. Then listen and read. 🗐 📀













B Listen and circle ✔ or ※.











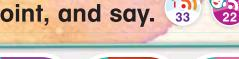


Find the book. What color is it?



# Lesson 4 Colors

- A Watch the video.
- B Listen, point, and say.





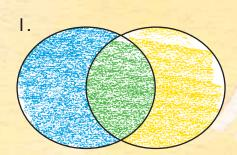


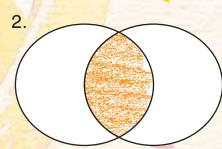
D Color. Then talk with your partner.

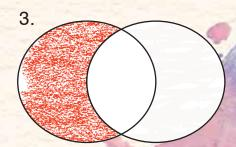


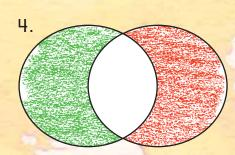
What color is it?

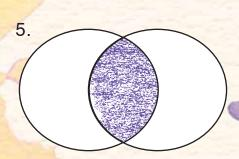
It's green. Blue and yellow make green.

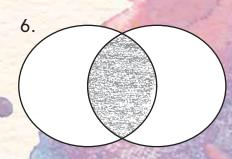












E Look around your classroom. Find and say the colors.



Look! It's red.

Look! It's purple.

red	<b>/</b>
orange	
yellow	
green	
blue	
brown	

purple	
pink	
white	
black	
gray	

Watch the video. What colors do you see?





### Check Up 1

#### Units I and 2



























#### Match.



Is it a rectangle?

a. This is a notebook.



What color is it? \_\_\_\_

b. This is tape.



What's this? \_\_\_\_

c. No, it isn't.

4.



Is it a chair? \_\_\_\_

d. It's blue.

5.



What's this? \_\_\_\_

e. It isn't a notebook.

6.



It's a book. \_\_\_\_

f. Yes, it is.

**C** Write.



I. What is it? It's a	pencil case.					
2. It's orange.	and	m	nake orange.			
3. It's a	. It	an eraser				
4.	a rectangle? Yes,					
D Listen and write. Then act. (36)						
1.	I'm fine. Tha	nk you.	Let's share.			

■ What can you do? Read and

I can talk abou	ıt 😝 👝 🙀	
school supplies	art supplies	
shapes	colors	
I can be friendly.	I can be nice.	

## \*Phonics

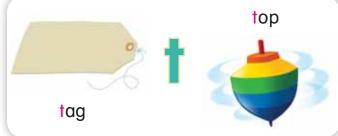
A Listen, point, and say. 😘 🐿


















B Look at 🔼. Point and say with a partner. 🥗



C Listen and circle.



١.



2.





d

5.

b

4.





р

b

m



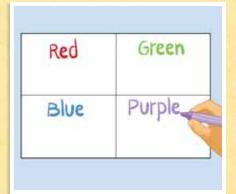
n m

Phonics I



**Color Poster** 

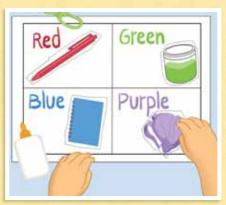
A Make a color poster.



I. Write the colors.



2. Find the colors. Then cut out pictures.



3. Glue the pictures to your poster.

B Listen. Then talk about your poster.







**Home-School Link** 

Talk about colors with your family.

Ask questions.

### YLE Starters Practice 1

#### Listening


A. Listen and draw lines. There is one example.





#### **Speaking**

B. Listen and point.



#### **Reading and Writing**

C. Read this. Choose a word from the pictures below. Write the correct word next to numbers 1-4.



Hello. My name is Tom. This is my backpack. It's blue and red.

Look! It's my ruler. It isn't white. It's (1) \_\_\_\_\_\_\_\_Yellow\_\_\_\_\_. This is a book. It's (2) \_\_\_\_\_\_. This is my (3) \_\_\_\_\_\_. It's black. This is my (4) \_\_\_\_\_\_. It's a rectangle. It's blue.



D. Look at the picture and read the questions. Write one-word answers.



1. What is it?	A backpack
2. What color is it?	It's
3. What is the girl's name	?
4. What color is the paint	?