TOPIC SCIENCE

Animals Around Us

MY GOALS UNIT 1



- Listen to the story **Three Friends**
- · Listen for the title



UNIT 2

- Listen to the passage **Animal Fun**
- Listen for the topic



SPEAK

Give an introduction



A Look at the picture. What do you see?

- 1. What animals do you see?
- 2. Do you like the animals? Why or why not?



- B Listen to the Fun Fact. Then answer the questions. 402
 - 1. What does this animal do?
 - 2. What is your favorite animal? Why do you like it?



Think, Pair, ShareWhat animals can you see at the zoo?

Get Ready to Listen



Let's learn the key words.

Listen, point, and say. Write the words in your picture dictionary.











duck monkey cow

sheep

Listen and color. 🐠 4



- Listen and write. 🕠 5
 - 1. <u>sheep</u>

- 2. _____
- 4. _____

Listen

LISTENING GOAL: Listen for the Title

The title is the listening's name. It tells what the listening is about. Listen for the title at the beginning.

- Listen. Then choose Yes or No. 🕠 6
 - 1. Mr. Frog is about a frog. He likes rain.
 - 2. The Bananas is about a boy. He wants some banana juice. Yes No
 - 3. Bird and the Books is about a bird. He likes to read. Yes

Three Friends

Listen to the story *Three Friends*. What is it about? Choose the correct picture. ① 7





Now put the sentences in order.

- a. Dan and Jane find Tom.
- b. Dan and Jane see two animals.

Think!

c. Dan and Jane go to a tree.

Why is the **title** *Three Friends*?



No

No

Yes

Understand

A	Think about the title Three Friends . What does it tell you?						
	a. Dan, Jane, and Tom are friends.	Remember! Listen for the title at					
	b. Dan has three friends.	the beginning.					
B Listen to Three Friends again. Choose the correct answe							
	1. Dan and Jane see a cow / sheep .						
	2. They go to the water / flower.						
	3. They see a dog / duck .						
	4. The monkey runs / jumps .						
	5. The monkey is John / Tom .						
C	Listen. Complete each sentence with a key word. Then match.						
	1. They see a <u>sheep.</u>						
	2. The sees the boy.						
	3. The is at the farm.						
	4. They point to the						
	b.						
	c d.						

Listen to **Three Friends** again. Work with a partner. Complete the table. 10

	It's	It isn't
1. a cow		V
2. a sheep		
3. a duck		
4. a monkey		
5. Tom		

It is = It's

is not = isn't

Look at D. Complete the sentences. Use It's or It isn't.



<u>It isn't</u> a cow. <u>It's</u> a sheep.



a cow.



____ a duck.



_____ a monkey. _____ Tom.

MY LISTENING GOALS

I can listen to the story.

I can listen for the title. I know what the story is about.



Listening Check


1 and 2


Remember!


Look at the pictures. Listen for the **title** and the **topic**. What is the story about?

A Listen to the story A Night at the Zoo. Choose the correct picture. 19









- B What does the title tell you about the story? Choose ✔ or 🗙.
 - 1. The animals run and jump at night.
- **/**
- X
- 2. Something happens at the zoo at night.
- ~
- X

X

X

3. You can see monkeys at the zoo.

/

4. The zoo has a lot of animals.

- C What is the topic? Choose ✓ or X.
 - 1. Sarah and Jim play at the park.

V X

2. They see a little elephant.

✓ ×

3. They find an animal at the zoo.

✓ X

4. There is a monkey in the park.

/

Listen t	Listen to A Night at the Zoo again. Choose the correct answer.						
1. Wha	t does Jim sa	y?					
	a. "I hear	✓ b. "I s		c. "I'm h	ungry!"		
	something	!" sor	mething!"				
2. How	big is the ani	mal?					
	ı. little	b. tal		c. very k	oig		
3. Wha	t does the an	imal have?		······································			
	a. a long tail	b. big	g feet	c. green	eyes		
4. Wha	H. What does Sarah think?						
	ı. It's a lion.	b. It's	a mouse.	c. It's a	giraffe.		
5. Whe	Vhere is the monkey?						
	i. in the box	b. by	the rock	c. under			
				umbr	ella		
E Listen to A Night at the Zoo again. Complete the sentences. 40 21							
	Sarah and Jim are at the zoo. It is night.						
	Jim:	Sarah! I see something!					
	Sarah:	What is it, Jim?					
	Jim:	I don't know.					
	Jim: It isn't an elephant. It's little.						
	Jim: It isn't a duck. It has a long tail.						
	Sarah:	It's a (3)	!				
	Jim:	No! It's a (4)		And it's			
		under an umb	rella!				

1 and 2

Get Ready to Speak

SPEAKING GOAL: Give an Introduction

An introduction tells about you. It tells your name. It tells where you live. It gives other information, too.

Read and listen to the introduction. Underline I and my. \bigcirc 22



Speaking Tip

Use *I* and *my* in your introduction.

Hello! My name is Jin-Goo Kim.

I am 8 years old.

I live in Seoul. It is a city in South Korea.

I like cats.



B Look at A. What does the speaker tell you? Complete the diagram.

My name 1. Jin-Goo Kim **How old**

2.

Jin-Goo

I live in

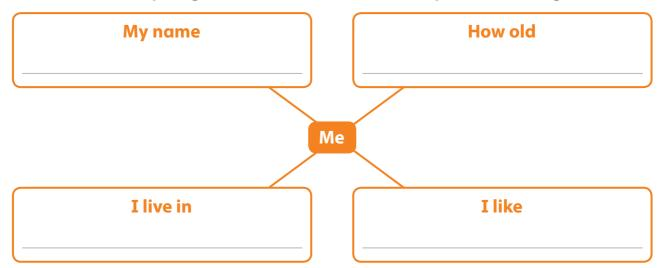
3.

I like

4.

Speak

Think. How can you give an introduction? Complete the diagram.



Now write your introduction. Use your ideas from **(**. Choose new words, too. Then draw a picture of your face.



Give your introduction to your partner.

Me

MY SPEAKING GOAL

I can give an introduction.

