

School Life

क्साल स्तुह दुई त

TRỬỜNG TIẾU HỌC VIỆT NAM Doquảnkhutquàn đội nhàn dàn việt nam tậng



MY GOALS



UNIT 1

- Listen to the conversation A Busy First Day
- Listen for the main idea



UNIT 2

- Listen to the story **Guess What?**
- Listen for details

SPEAK

Make requests



A Look at the picture. What do you see?

- 1. Where are the children? What are they doing?
- 2. Is your classroom like this? Why or why not?



B Listen to the Fun Fact. Then answer the questions. <a>2

- 1. Where is the school?
- 2. What do you like about the school? Why?



Think, Pair, Share What is your favorite thing about your school? Why?







Listen, point, and say. Write the words in your picture dictionary. 🜖 3









classmates

decorations

drawing

sticker





🖸 Listen and write. 🛭 😏

 1. decorations
 2. _____

 3. _____
 4. _____

Listen

LISTENING GOAL: Listen for the Main Idea

The main idea gives more information about the topic. Listen for the main idea in the first sentence.



Understand



A Think about A Busy First Day. What is the main idea?

- a. The students are making a learning tree on the first day of school.
- b. The students are drawing pictures of a tree on the first day of school.

Remember! Listen for the **main** idea in the first sentence.



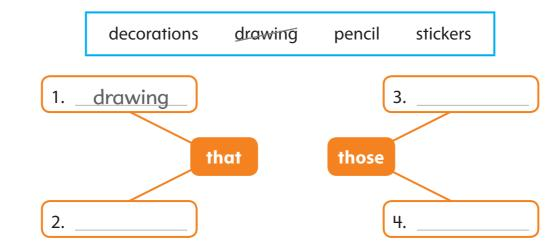
- **B** Listen to **A Busy First Day** again. Choose the correct answer.
 - 1. Zoe and Jon are **at home** / **at school**).
 - 2. Ann's decorations are **flowers / flags**.
 - 3. The decorations are **orange** / **pink**.
 - 4. Jon makes a **dinosaur / flower**.
 - 5. Zoe makes a drawing / some stickers.

🖸 Listen. Complete each sentence with a key word. Then match. 🛭 🕤 🤉


- 1. They are my favorite <u>classmates</u>.
- 2. Those are our _____
- 3. We have a lot of
- 4. You can see my _____ on my desk.



Listen to A Busy First Day again. Work with a partner. Complete the diagram. (1) 10



Look at D. Write. Use that or those.



UNITS

1_{and}2


Listening Check

Remember!

Listen for the **main idea**. What is the main idea? Listen for the **details**. What do they tell you?



A Listen to the conversation **Happy New Year**. What is it about? Choose the correct picture. <a>19



B Do the sentences have the main idea? Choose V or X.

- 1. Amy has a party for Lunar New Year.
- 2. Amy and her classmate are making decorations.
- 3. Lee tells Amy how to make a lamp.
- 4. Amy makes a New Year cake.

C Do the sentences have the details? Choose 🗸 or 🗴.

- 1. Amy is at home.
- 2. Lee makes a paper lamp.
- 3. Amy's poster is on the wall.
- 4. Lee's drawing is a cake.

~	
~	×
~	×
~	×



16 Units 1 and 2 Listening Check

Listen to Happy New Year again. Choose the correct answer. <1) 20 D 1. Why are Amy and Lee making decorations? a. for her birthday 🖌 b. for a special day c. for art class 2. What decorations does Lee make? a. a paper lamp b. a drawing c. a picture 3. What animal is on the poster? a. a dog c. a rabbit b. a cat 4. What does Lee do first to make the decoration? a. cuts lines b. gets paper c. opens paper 5. What is Lee's drawing? b. some fruit a. a cake c. an animal

E Listen to Happy New Year again. Complete the sentences. <a>1



Amy and Lee are (1) <u>classmates</u>. They make
(2) _____ for Lunar New Year. Lunar means *moon*.
Amy: What are those decorations, Lee?
Lee: They're paper lamps.

Amy: How do you make them?

Lee: First, get some paper. Then, cut some lines. Next, open the paper. Last, glue the paper together.

Amy: Wow! I like it! Is that your rabbit

(3) _____, Lee?

Lee: Yes, it is. It's the Year of the Rabbit!

Amy: Nice! What's the (4) _____

Lee: It's a cake. I love New Year's cake! Yum!

UNITS

1 and 2

Get Ready to Speak

SPEAKING GOAL: Make Requests A request is a kind of question. It asks for something in a nice way.

Read and listen to the conversation. Underline the requests. \bigcirc 22



What Do You Want?

- Liam: Let's make decorations for the school party.
- **Dina:** Good idea! I have some crayons, pencils, and stickers.
- Liam: Can I have some crayons?
- Dina: What colors do you want?
- Liam: Can you give me the red and green crayons, please?
- **Dina:** Sure. Here they are.

B Look at A. What are Liam and Dina's requests? Complete the table.

uests
Can you ?
2



18

Speak

C Think about something you want. How can you ask for it? Complete the table.

Req	uests
Can I ?	Can you ?

Now write your requests. Use your ideas from C. Choose new words, too. Then draw the things you need.

	?	
Can you	?	
Can I		
Can you		
	2	
	?	
Make requests to your partner. Tl	?	