
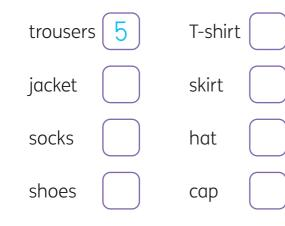


5 💷 Look and draw. Then point and say.



6 Read and number.





Iisten and repeat. 124 Then say and act.



Lesson 2 Grammar

Let's use *his* and *her*.







Listen and number. Then listen and repeat. 📣 126

boy \rightarrow his girl \rightarrow her



74 Grammar This is his / her ... These are his / her ...

Read and number.

- **1** These are his socks.
- **2** These are her socks.

9 Look and write. his

- **3** This is his T-shirt.
- **4** This is her T-shirt.



► C www.oup.com This is <u>her</u> hat. 1 **Fancy dress** This is _____ cap. 2 This is _____ T-shirt. 3 These are _____ trousers. 4 These are _____ shoes. 5 This is _____jacket. girl boy 6 Team Task! 9 0 Plan a fancy dress costume. 生 0

her

Lesson 3 Words and Grammar


Let's make sentences about clothes with that and those.

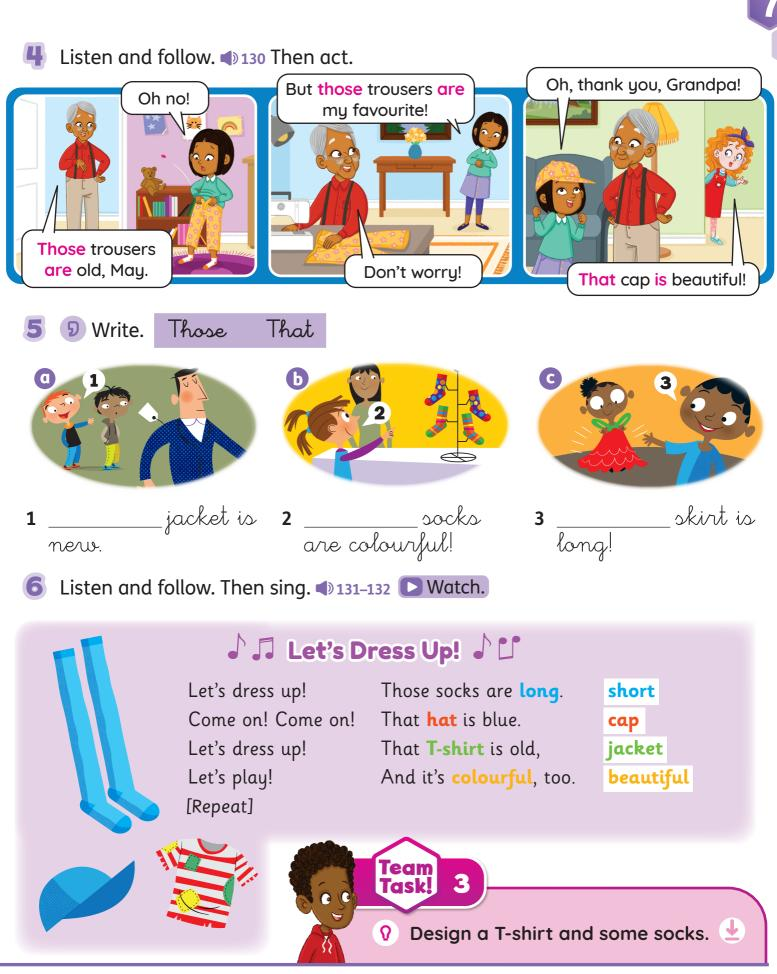


- Listen, point and repeat. 🜒 127
- What's missing? Listen and say. 📣 128



Mediation Look, listen and follow. 🜒 129 Play the game with a partner.







Let's read about a shoemaker and her helpers.

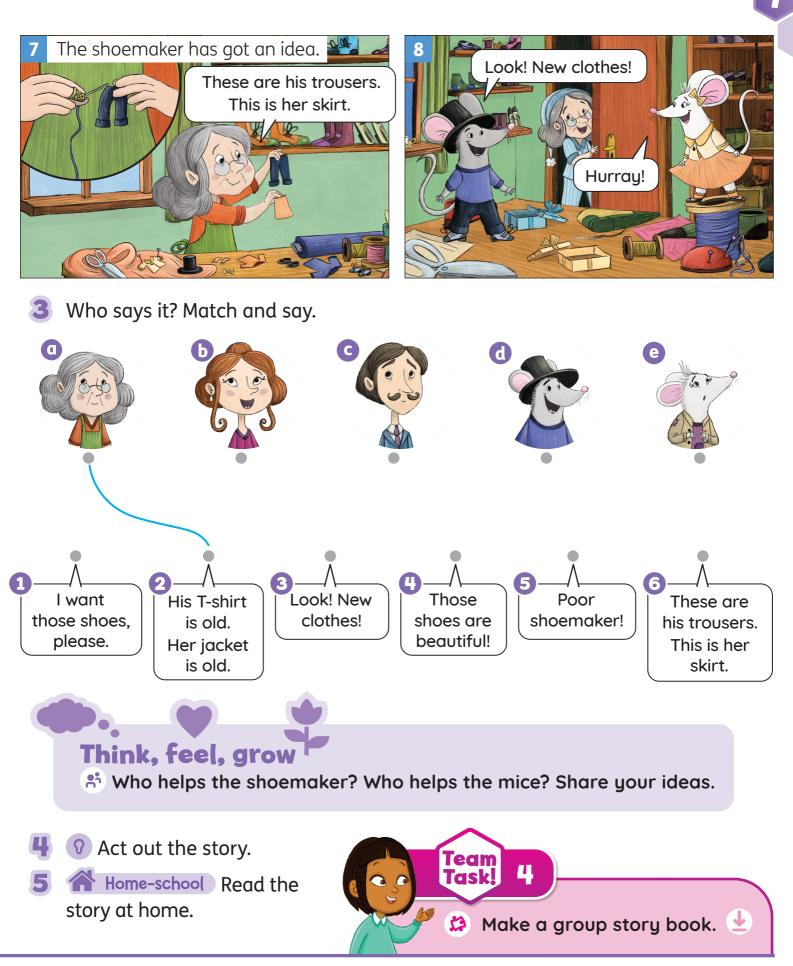


5 Talk about the pictures.

2 Listen and read. 133 D Watch.

The shoemaker



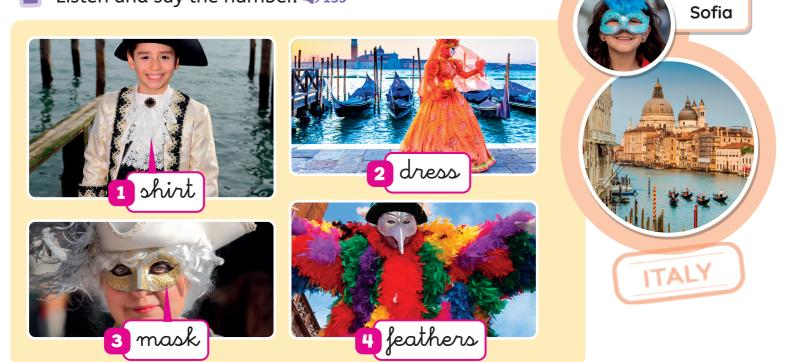


Let's learn about clothes in Italy and the UK.



Listening and Speaking

- 1 Listen, point and repeat. 🜒 134
 - Listen and say the number. 🜒 135

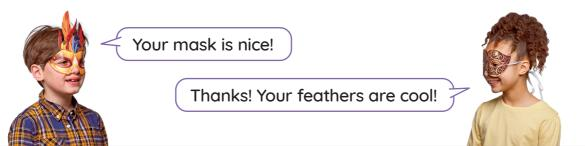


🖇 Listen to Sofia. Tick 🖌 the correct picture. 📣 136



4 Watch the video. 💽 Watch.

5 Listen and follow. 📣 137 Then compliment your friends.



Reading and Writing

Event and say the clothes. Then listen and read. 138

